
Water Bath (High Precision Constant Temp., Programmable)

Thermo-Elite® BH401/501

Operating RT +15~100°C RT +15~200°C (BH401) (BH501)

Temp. adjustment

tent ±0.01°C



Benchtop precision constant temperature bath equipped with high performance controller for higher precision and wider temperature range.

Operation and functions

- Precision controller enables temperature adjustment accuracy of ±0.01°C (at 20°C)
- BH501 can be used as precision water or oil bath
- Maximum of 99 steps of programming operation, fixed temperature operation, Quick auto stop, Auto stop and Auto start functions
- RS485 communication function, Temperature output terminal (1~5V), Alarm output terminal, calibration offset function and key lock function
- Better external circulation with powerful circulation pump
- Circulation pump flow changeable up to 10 patterns
- Circulated water temperature (closed type) can be controlled precisely by external sensor
- Control panel can be removed for remote control by using communication cable (sold separately)



BH401

BH501

Specifications 222057 222058 Product code Model **BH401 BH501** Circulation system Water jet pump circulation (External closed circulation) Operating temp. range*1 RT+15 to 100°C RT+15 to 200°C Temp. adjustment accuracy*1 ±0.01°C (at water: RT+15°C to 80°C), ± 0.1 (at silicon oil: KF96/50cst 70°C~200°C) Temp. indication unit*1 0.1°C Max. flow 14/15L/min. (Circulation pressure loss when below 10kPa) Circulation ability (50/60Hz) 2.8/3.4m (water flow approx. 0.5L/min) Max. lift 1.2kW Heater 1kW Ambient temperature range 5~30°C Temperature control PID control by microprocessor Digital setting / LED display, Guidance display by fluorescent display tube Temperature setting / display Double sensor: Pt 100Ω A-class (for temperature control)+ K-thermocouple (for overheat prevention) Sensor Timer 1min.~99hrs.59min., 100~9999hrs Timer / Time switchable function Fixed temp. operation, Fixed temp. auto-stop operation, Fixed temp. auto-start operation, Operation function Programmed operation (up to 99 steps, repetition, slope operation etc.), Programmed auto-start operation, Pause operation function Earth leakage circuit breaker, Key lock function, Power failure compensation function, Safety device Automatic overheat prevention function, Independent overheat prevention device, Float switch Other functions RS485 communication function, Temperature output terminal, alarm output terminal, calibration offset function W239×D299×H200mm Dimensions Internal capacity 13L (Approx. 10L of liquid) Effective water bath dimension W227×D150×H200mm (front corner R34) External dimension*2 W310×D396×H607mm (Water bath height: 307mm, Including the height of rubber legs) Power source (50/60Hz) AC220V 5A Single phase with step-down transformer AC220V 6A Single phase with step-down transformer Weight Approx. 20kg Hose nipple (1/2×ø14mm) 2pcs Accessories

*1 Conditions: Temp. 20°C (no load), Power source 50Hz

*2 Do not include protrusions.

The length of the power cord is about 2m outside the unit.



The control panel can be detached from the main unit for remote control. If the remote control communication cable exceeds 5m, an optional power supply for remote control is required.

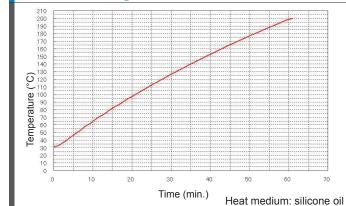
Control Panel



Rear View (Circulation port)



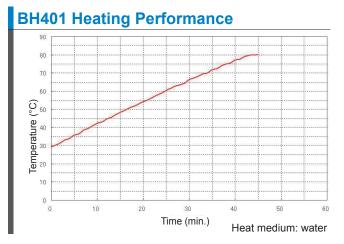
BH501 Heating Performance





5 Remote control panel stand

6 Remote control power supply



Optional items

No	. Description	Specifications	Product code
(1	Silicone hose for circulation	I.D. ø12mm, Length 2m, 1pc.	280094
2	External communication adapter	RS485-RS232C conversion	281388
3	External Pt sensor	Pt 100 Ω , A level with protection tube, 3m	281350
(4	Communication cable for remote control	4 core cable, 5m	281397
(5	Remote control panel stand		281398
6	Remote control power supply	AC100V-DC5V	281399